
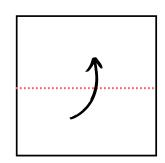
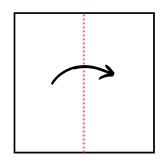
How to fold the Coping Catcher



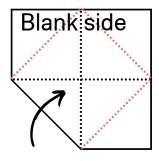
1 Cut out on the lines



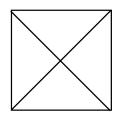
2 Fold in half horizontally



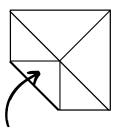
3 Fold in half vertically



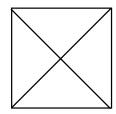
4 Fold each corner to the center



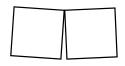
5 Flip over



6 Fold each corner to the center



7 Flip over



Fold in half and put fingers into flaps

You did it!

You are ready to use your Coping Catcher!

Watch a video version of how to fold.



